# Is there a Rhythm Of The Rain? An analysis of weather in popular music

## Sally Brown,<sup>1</sup> Karen L. Aplin,<sup>2</sup> Katie Jenkins,<sup>3</sup> Sarah Mander,<sup>4</sup> Claire Walsh<sup>5</sup> and Paul D. Williams<sup>6</sup>

- <sup>1</sup>Faculty of Engineering and the Environment and Tyndall Centre for Climate Change Research, University of Southampton
- <sup>2</sup>Department of Physics, University of Oxford
- <sup>3</sup>Environmental Change Institute, Oxford Centre for the Environment, University of Oxford and Tyndall Centre for Climate Change Research
- <sup>4</sup>Tyndall Centre for Climate Change Research and School of Mechanical, Aerospace and Civil Engineering, The University of Manchester
- <sup>5</sup>Centre for Earth Systems Engineering Research, School of Civil Engineering and Geosciences, Newcastle University and Tyndall Centre for Climate Change Research
- <sup>6</sup>Department of Meteorology and National Centre for Atmospheric Science, University of Reading

#### Introduction

The influence of the environment on composers, painters, writers, and other creative artists can be substantial. Several authors have analysed how our environment has influenced music: Wagner (1972) looked at weather in classical music, followed by Gedzelman (1980) and Schmid (1989), who considered meteorology in popular music. Aplin and Williams (2011, 2012) recently analysed weather and classical music. Weather phenomena have also been examined in the context of both a particular artist's response, and society as a whole (e.g. Robock, 2005; Kotarba et al., 2013). Furthermore, it is straightforward to find evidence that popular singers are inspired by meteorology. For example, a video of the song 'Sunshine On My Shoulders' features singer John Denver discussing how he was inspired by nature. Also, members of the UK band Blur have explained how the Shipping Forecast (a British radio bulletin reporting on maritime weather conditions) provided inspiration for the lyric of a half-written song, 'This Is a Low' (Cavanagh and Maconie, 1995; James, 2007). Additionally, some versions of 'Wind Power'<sup>2</sup> by electronic music pioneer Thomas Dolby also feature visual and aural representations of meteorological phenomena including pressure charts, wind vanes and the Shipping Forecast.

These examples indicate that discussing weather – often seen as a British obsession – is a popular pastime, and much can be learnt from how society portrays weather in music and the types of weather that inspire musicians. For example, Smiley and Post (2014) use popular music, including songs with environmental themes, as a didactic tool. They found that many students improved their critical analysis skills when geographical and environmental concepts were linked to music. Simply put, the majority of the population has heard or can relate to a piece of weather-related music. Thus the aim of this paper is to answer the following questions:

- i) How well is weather represented in popular music, and what phenomena are the most commonly described?
- ii) What are the common methods of communicating weather phenomena in popular music?
- iii) Are popular musicians influenced by

We focus our quantitative analysis on karaoke songs because of the wide range of artists covered and the fact that the songs are well known for their lyrics, which is the principal method by which to communicate weather phenomena. The karaoke database was used as a starting point for analysis, and the complete versions of each song were accessed through channels such as artists' websites and YouTube (our choice of database is discussed further in the sections on Methodology and Case Studies). We apply the methodology of Aplin and Williams (2011) to compile and analyse a database of

weather references in popular music. Lyrics, musical genre, musical keys, mimicry and links to specific weather events are all considered. In this paper, references to songs are given to both songwriters and performers. The latter is distinguished from the former by the presence of the word 'perf:' immediately preceding their name or group.

## Methodology

Thousands of popular songs have been written, many hundreds of which contain references to weather. Using a series of lists, databases<sup>3</sup> and our own inspiration, 759 weather songs were found, all of which are listed in the supporting information (Table S1). To ensure a fair, consistent methodology and accurate analysis, a subset of 419 popular music songs were analysed in detail. These songs were available in a karaoke database. The most suitable was KaraFun<sup>4</sup> due to size,<sup>5</sup> consistency and availability of lyrics compared with alternatives. Other sources were considered, such as Songfacts (2014), but these lists were not necessarily compiled consistently and did not state, for example, if songs were excluded if weather was mentioned in the title but not the lyrics. Although KaraFun proved to be one of the most effective databases with which to search for songs, it did have weaknesses. First, songs less appropriate for karaoke were not included (340 songs were excluded from detailed analysis from our base list as they were not in the KaraFun database. Nearly half were related to Bob Dylan - which we address separately in the Case Studies section). Second, a limited number of singers were associated with each song, which can affect some songs that are repeatedly 'covered' by different artists. We believe the database is representative of the wider repertoire, as discussed in the section on Lennon and McCartney.

We searched for the following meteorological references in the lyrics of the KaraFun

<sup>&</sup>lt;sup>3</sup> For example: http://karafun.com, http://songfacts.com, http://bobdylan.com, http://www.beatlesagain.com

<sup>4</sup> http://www.karafun.com

<sup>&</sup>lt;sup>5</sup>15000 songs were available on KaraFun up to 31 December 2012.

<sup>&</sup>lt;sup>2</sup>https://www.youtube.com/watch?v=SNyWRyMldIY

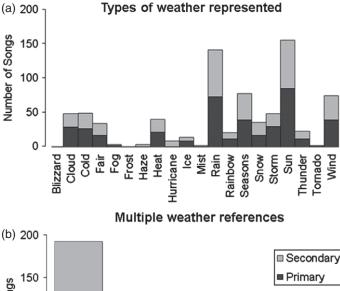
database: Blizzard, cloud, cold (and freezing, cool), fair/blue skies, fog, frost, haze, heat/ warmth, hurricane, ice, mist, rain, rainbow, seasons (including spring, summer, autumn (fall), winter), snow, storm, sun, thunder (and lightning), tornado and wind (and breeze). To ensure inclusion, selected weather impact terms were also searched for in the karaoke database. Additionally, weather phenomena are sometimes strongly implied without the use of meteorological terms. An example is the phrase tree tops glisten from 'White Christmas' (Berlin) to indicate cold, frosty or snowy conditions. In these cases reliability was ensured through iteration between the authors until agreement was reached on the appropriate weather phenomenon. We recorded the weather type represented, the song title, songwriter, singers/bands, year and year made famous from the karaoke database, and, where possible, nationality of songwriters and copyright year. The lyric and musical characteristics of the song are also analysed. We found 419 songs (from a possible 759 based on multiple sources) referring to weather in the KaraFun database. These were divided into two mutually exclusive categories: primary (190 songs), where weather was a theme, repeated

line or chorus, and secondary (229 songs), where weather was mentioned only in a few lines. To avoid ambiguity, the classifications were iterated between the authors. Primary songs are analysed below, with some reference to the secondary songs and, where appropriate, the 340 not in KaraFun (listed in Table S1 of the supporting information). Throughout our study we assumed, following common perception in northwest Europe, that phenomena such as sun and warm weather are positive aspects of the weather, whilst cold weather, thunder and rain are negative. Of course, there are exceptions to this (such as meteorologists enjoying thundery conditions, or rain being good for crops, particularly in times of drought), as described in greater detail in the Lyrics section.

#### **Results**

#### Overview

Out of the 190 songs with weather as a primary theme, sun and sunshine are the most common references (86 instances), followed by rain (74 references). Sun and rain represent 37% of the references to weather for both primary and secondary songs, as



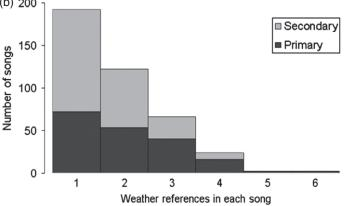


Figure 1. (a) Most popular weather types referred to in the karaoke song database. In the labels, 'Fair' refers to fair weather or blue sky, and 'Thunder' includes lightning. (b) Number of songs with multiple weather references. In the legend, 'primary' songs use weather as a theme, repeated line or chorus, and 'secondary' references mention weather only in passing. The number of secondary songs (light grey) is stacked on top of the primary songs (dark grey), so that each bar represents the sum of the two groups.

shown in Figure 1(a). The seasons and wind/ breeze are the next two most popular references in both primary and secondary songs. The frequency of weather references then varies between primary and secondary songs. Blizzards and frost are the least frequently referenced, suggesting that generic weather terms are more popular.

Many songs reference two or more weather types, as shown in Figure 1(b). Secondary songs are more likely to refer to only one or two weather types per song (53 and 30%, respectively) compared to songs containing primary weather references (36 and 24%, respectively). By contrast, songs with primary weather themes are more likely to refer to three or more weather types. The maximum number of weather types per song was six, found in 'Baby It's Cold Outside' (Loesser), 'Stormy' (Cobb and Buie) and 'The Wreck Of The Edmund Fitzgerald' (Lightfoot).

The most common combination of weather types referred to in the same song are sun and rain. Table 1 highlights that for primary songs, 41 entries in the database refer to both sun and rain together in the lyrics. Other common couplings include sun and clouds; sun and seasons; rain and clouds; and rain and storms. This is followed by seasons and cold; sun and wind/breeze; and sun and storms. Of the songs that refer to both sun and rain, the next most common weather type to be additionally referenced is clouds, occurring in 12 of the primary songs.

In the primary database, the number of songs containing two or more weather types is similar to the number of songs containing exactly one weather type. By contrast, the number of songs in the KaraFun database containing any weather at all is tiny (just a few hundred out of over 15 000). Therefore, the probability of a song containing at least two weather types, given that it contains at least one weather type, is much greater than the probability of a randomly chosen song containing any number of weather types. This means that mentions of weather in pop songs tend to be clustered, which could indicate, for example, contrasting emotions in a song represented by the weather (see Lyrics section).

## Lyrics

We found that lyrics, as opposed to instrumentation or other sounds, are the main mode of reference to weather-related phenomena in pop music, which made searching a karaoke database advantageous. Some secondary songs in our database have little to do with the weather, due to the dual meanings of meteorological words: 'For example 'Ice Ice Baby' (Mercury et al.), 'Daddy Cool' (Farian and Reyam), 'Hot Stuff' (Bellotte et al.) and 'Bennie And The Jets' (John and Taupin), where the latter song



for instance refers to the name of a fictional band, rather than describing fast moving wind.

Out of the '500 Greatest Songs of All Time' listed by Rolling Stone (2011), 7% are weather related. Overall, The Beach Boys' 'Good Vibrations' is listed as the greatest weather-related song, where the 'vibrations' harnessed that energy and turned it into eternal sunshine (Wilson, quoted in Rolling Stone, 2011). However, as a secondary song, this is not commonly considered to be a weather-related song. Twelve primary songs are found in the Rolling Stone (2011) greatest songs list, including 'Blowin' In The Wind' (Dylan), 'Sunshine Of Your Love' (Clapton et al.), 'Purple Rain' (Prince) and 'Who'll Stop The Rain' (Fogerty). Lyrics referring to weather in the context of love and relationships formed around one third of the total of primary songs. The variety of emotions associated with relationships leads to a range of positive (e.g. sun, heat) and negative (e.g. rain, storm) weather references. This is most directly shown in 'When You're Smiling (The Whole World Smiles With You)' (Goodwin et al.): When you're laughin', when you're laughin', the sun comes shinin' through / But when you're cryin' you bring on the rain. There are some exceptions, such as 'The End Of The World' (Dee and Kent) where the Sun is perceived negatively: Why does the sun go on shining? Rainbows are often seen as positive, or appearing at times of emotional change.

Weather can be used to frame an entire story, such as 'Seasons In The Sun' (Brel) and 'Bus Stop' (Gouldman). 'Bus Stop' tells of two people brought together in the rain under an umbrella. The return of the sun is seen negatively because the umbrella is no longer needed. Rain is also used to portray the entire emotional spectrum from positive (e.g. 'Rain Is A Good Thing' (Davidson and Bryan): Rain makes corn), to change (e.g. 'I Love A Rainy Night' (Malloy et al.): Showers wash all my cares away), or simply happiness (e.g. 'Singin' in the Rain' (Brown and Freed)). Other lyrics are more cryptic, such as 'MacArthur Park' (Harris), which compares a cake left out in the rain (and its recipe) with a broken romance.

Our analyses showed that seasonal songs are frequently written by, or aimed at, those living in the Northern Hemisphere, where Christmas is in winter. The only exception found was 'Summer' (songwriter not listed) which describes Christmas in an Australian summer. Thirteen of the primary songs are about a winter Christmas, with only one having a religious base. Perhaps surprisingly, in Christmas songs in our primary list the word 'cold' is used less than one might expect, but instead is implied through idealistic Christmas images of snow. Despite bitter weather, Christmas songs are often cheery, and refer to heat (e.g. fireplace) almost as often as snow. This may be because our happy or idealistic memories of Christmas involve spending time indoors, around a warm fire, for example, rather than being outside.

#### Music

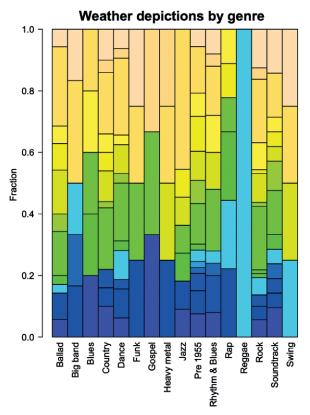
This section discusses musical aspects of the meteorological references in popular songs through genre, keys, mimicry, and onomatopoeia.

#### Genre

We assign a musical genre to each primary song and related it to a weather type. Although many songs fit into multiple categories, only the principal genre was used, for simplicity. Different weather types within a song were counted multiple times. Results are shown in Figure 2.

Each musical genre has between 1 (reggae) and 77 (rock) songs associated with it. Different weather types are reasonably well spread across musical genres, indicating that the origin or type of music does not particularly affect representation of meteorological phenomena. That said, sunshine seems to be disproportionately wellrepresented in jazz songs, and rainbows are more popular in the pre-1955 music and in soundtrack categories. Reasons for this are unclear. In classical music however, Aplin and Williams (2011) identified a clear link between the 'home climate' of a composer and the weather types they chose to depict. (It is tempting to relate the popularity of heat in reggae music to its origins in the





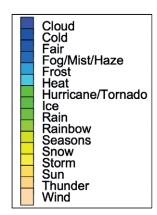


Figure 2. Weather types represented in each major popular music genre. Some similar types of weather have been combined to increase the sample size (e.g. hurricanes and tornadoes; fog, mist and haze). 'Thunder' also includes lightning. The bars are in the same order as the legend from the bottom upwards.

Table 2			
The distribution of musical keys for the 190 primary weather songs for six weather types.			
	No. major out of 168	No. minor/mixed out of 22	Total
Sun present	79	7	86
Sun absent	89	15	104
Rain present	65	9	74
Rain absent	103	13	116
Cold present	24	3	27
Cold absent	144	19	163
Thunder present	10	2	12
Thunder absent	158	20	178
Ice present	7	2	9
Ice absent	161	20	181
Rainbow present	12	0	12
Rainbow absent	156	22	178

Caribbean, but the sample size is too small to draw a conclusion.) One possible explanation for this difference between popular and classical music may be the time taken to write a popular song compared to a classical work. Although there are exceptions, orchestral works tend to be longer and more complex than popular music songs, and thus take months or even years to compose. Classical works might, therefore, be more likely to reflect climate timescales than single weather events. By contrast, there is evidence that some popular music

composers were inspired by a few very sunny days (e.g. 'Good Day Sunshine' (Lennon and McCartney), see Case Studies section). This suggestion is difficult to analyse quantitatively without knowing how long meteorologically-inspired pop songs took to write (which is hard to ascertain); some songwriters may take longer to write some songs and thus might be inspired more by climate than weather. Even so, some artists just write about weather from their local climate, which was more common in secondary songs where weather was

mentioned in passing comment, rather than as a central theme. Additionally, the classical music considered by Aplin and Williams (2011) spanned the eighteenth century to the present day, whereas our study relies on twentieth century popular music, mainly post-1955. The availability of rapid transport and electronic communication has made meteorological influences on pop writers and singers far broader than just the view out of the window, contributing to the representation of many different types of weather across many different genres of popular song.

#### Musical keys

Aplin and Williams (2011) found that almost all the pieces in their classical music database depicting frontal storms were in minor keys, and that all the pieces depicting fair weather were in major keys. Generally speaking, songs in a minor key tend to sound cold and sad (e.g. 'The Windmills Of Your Mind' (Bergman and Bergman)), while those in a major key tend to sound warm and happy (e.g. 'You Are The Sunshine Of My Life' (Wonder)). Popular music songs were classified by keys. We distinguish only between the major and minor modes because pop songs are often transposed into different keys within the same mode, perhaps to suit the vocal range of a particular singer. (For example, C major and F major are different keys in the same mode.) If the mode shifts during a song, such as from a major key for the chorus into the relative minor key for the verses, the song was categorised as being in a 'mixed key'.

Out of the 190 primary weather songs, 168 (88%) are in a major key and 22 (12%) are in minor or mixed keys. The minor and mixed keys are grouped together for this analysis, because if a song is in a mixed key there is at least some aspect of sadness about it. It is interesting to compare the major fraction from this study with the findings of Schellenberg and von Scheve (2012), who examined the keys of over 1000 popular songs from the American top 40 charts over the last five decades. In the 1960s, 85% of the songs were in a major key, compared with only about 40% now. Therefore, compared to songs in general, weather-related songs appear to be more likely to be in a major key. Table 2 breaks down six of the weather types by key.

Some interesting findings emerge. First, if a song does not mention the sun, there is an 86% chance it is in a major key (89/104 songs). However, if a song does mention the sun, this increases to 92% (79/86 songs). This difference is significant at the 90% level according to the exact binomial test. Therefore, consistent with naive expectations, mentioning the sun significantly increases the probability of being in a major key. Second, if a song is in a minor (or



mixed) key, there is a 32% chance it mentions the sun (7/22 songs) but a 41% chance it mentions the rain (9/22 songs). Therefore, songs in minor (or mixed) keys appear to be more likely to mention rain than sun, although the number of songs involved is too small to be able to attach statistical significance to this result. Third, if a song mentions the sun, there is only an 8% chance it is in a minor (or mixed) key (7/86 songs). However, this increases to 11% (3/27 songs) if it mentions the cold; to 12% (9/74 songs) if it mentions the rain; to 17% (2/12 songs) if it mentions thunder; and to 22% (2/9 songs) if it mentions ice. Therefore, what is widely regarded as worse weather increases the probability of being in a minor/mixed key, although again the number of songs involved is too small to claim statistical significance. Finally, if a song in our database mentions a rainbow, there is a 100% chance it is in a major key (12/12 songs), indicating that a rainbow is often associated with the brighter side of life or a pleasant change.

As noted earlier, some mentions of the sun in lyrics are negative or refer to the absence of the sun, for example: 'When The sun Goes Down' (Turner) and 'Ain't No Sunshine' (Withers). Therefore, the songs that appear in the sun category of our analysis are not necessarily all happy songs – they could be sad songs about how the sun has disappeared. Therefore, some mentions of the sun are expected (and found) to be in minor keys. One example is 'Summer In The City' (Boone et al.) which features a minor descending scale in the bass line, perhaps to create a slightly oppressive and uncomfortable feeling, which contrasts with the major key sections. Another example (listed in Table S1) is the song 'Rainbow' (perf: Marmalade) whose lyric includes Rainbow, you were fun to have around and Come on home, keep me warm. This song is in a minor key, which is consistent with it being about the absence of a rainbow.

#### Mimicry and onomatopoeia

The use of mimicry - the action of imitating a noise - was found to be established in classical music, occurring in 10 out of 64 pieces (16%) (Aplin and Williams, 2011). In popular music it is less common, with only 12 out of 190 primary songs (6%) using the technique. For example, the sound of plucked (pizzicato) string instruments to represent the sound and rhythm of falling rain (a popular technique amongst classical composers), is used in three pop songs: 'Rain On Your Parade' (perf: Duffy), 'It Might As Well Rain Until September' (perf: Carole King), and 'A Year Without Rain' (perf: Selena Gomez), 'Rhythm Of The Rain' (perf: The Cascades) incorporates mimicry of three weather types by including a repetitive descending glockenspiel with other percussion instruments imitating thunder and rain at the end of the song. This is one of the largest numbers of weather types to be copied in any one song (see Figure 1(b)).

As might be expected from more contemporary music, twentieth century technology is used to include direct sound effects. For example, 'Rain' (perf: SWV) includes a 'drip' sound in the percussion throughout and sounds of heavy rain at the end to reinforce the lyric about rain. 'Riders On The Storm' (perf: The Doors) uses thunder and rain sounds throughout. 'Stormy Weather' (perf: Lena Horne) uses both 'thunderclap' sounds and several of the techniques employed in classical music (Aplin and Williams, 2011) to mimic thunder and rain. Different covers have different interpretations: Tina Turner's version of 'I Can't Stand The Rain' (Peebles et al.) features rain and thunder noises throughout, whereas Seal's performance only has the sound effects at the start, opting for rhythmic repetitions of the word 'rain' towards the end, almost representing the sound itself. Wind is often copied using a variety of techniques, several of which are included in the country music song 'North Wind' (perf: Slim Whitman). Portamento sounds, sliding from one note to another, are used in the guitar parts. The song also features a wind machine and the vocalist using chromatic phrase endings to echo the sliding effects of the guitar parts. The voice can of course be used to directly copy the howling or whooshing sounds of wind, particularly with portamenti (e.g. 'Wild Is The Wind' (perf: David Bowie)) or in non-verbal choruses using an 'ooh' or 'aah' sound ('Windy' (perf: The Association)). This song also builds up a chord from the bottom using the voices of the singers to rise above the clouds in the lyric.

Some meteorological sound effects do not use direct mimicry, but are still effective at summoning a particular mood. For example, the use of bells is associated with winter and Christmas by many people, as noted in 'White Christmas' (Berlin), and 'I Wish It Could Be Christmas Everyday' (Wood). The opposite effect is achieved in 'Here Comes The Sun' (perf: The Beatles) by the use of a Hawaiian guitar, which can be mentally linked to the warmer Hawaiian climate (relative to a British summer). 'Mr Blue Sky' (perf: Electric Light Orchestra) uses a snippet of an optimistic weather forecast to set up the happy mood of the song.

As well as simple mimicry with non-verbal sounds, lyrics of pop songs can include onomatopoeia, in which the sound of a word mimics what the word describes. Interestingly, words describing weather can be pronounced in an unexpected way, for example thunder or wind may be quite soft (e.g. 'Storms Never Last' (Colter), 'Wild Is The Wind' (Washington)). Wind is probably the most recognisable form of onomatopoeia, as the word 'wind' can stretch and slide, as in

the portamento in 'North Wind' (Morris). In 'The Thunder Rolls', the singer, Garth Brooks, uses a range of ornamentation techniques, such as mordents and trills, on the word rolls to give a 'rumbling' effect. Although not strictly onomatopoeic, the song 'Oh What A Beautiful Mornin" (Hammerstein) uses a rising chromatic scale to represent climbing clear up to the sky.

## Connectivity, and inspiration from weather events

Weather inspired songs are reflected in our primary songs either through a central weather-related storyline (e.g. 'Who'll Stop The Rain' (Fogerty)), or as an analogy, metaphor or metonym (e.g. 'Get Off Of My Cloud' (Richards)). A distinct example is from the Canadian Gordon Lightfoot, who, in 1976, wrote and composed the song 'The Wreck Of The Edmund Fitzgerald' in tribute to the eponymous freight ship that sank with the loss of 29 crew the previous year. However, finding evidence of other songwriters who were directly influenced by a weather event, rather than writing more generally about the weather, is challenging. For songs with a central weatherrelated storyline, inspiration could come from a particularly sunny day or a series of events (weather-related or otherwise). To determine this, the copyright years of songs (where available; only 91 out of 190 were found for primary songs) are compared against actual weather events. Of the 33 songs in the subset from the 1950s and 1960s, 73% (24 songs) mention storms, wind, rain, or hurricanes. By contrast, of the 26 songs in the subset from the 1970s and 1980s, when there were fewer hurricanes, only 46% (12 songs) mention these keywords. In the USA during the 1950s and 1960s, there was much severe weather, including hurricanes Betsy, Hazel, Carol, Donna and Carla (Changnon and Changnon, 1992). Under the null hypothesis that 1950s and 1960s songs have the same probability of containing these keywords as 1970s and 1980s songs, the number of 1950s and 1960s songs to mention these keywords is distributed according to the binomial distribution B(N, p) with N = 33 and p = 0.46. According to this distribution, the probability of obtaining at least 24 songs is only 0.2%. Therefore, we can reject the null hypothesis at the 99.8% level. When considering weather conditions in the USA we can thus conclude that references to bad weather in pop songs were significantly more likely in the stormy 1950s and 1960s than in the relatively guiet 1970s and 1980s. Conversely, in the UK, the 'never ending summer' (above average sunshine and temperatures) of 1959 was subsequently followed by poor summers (cool conditions and, at times, wet) in the



1960s and early 1970s (Meteorological Office, 1959; 1962; 1971). Despite this, 54% of 1960s songs mentioning the Sun were by British songwriters, for example: 'I'll Follow The Sun' (Lennon and McCartney).

Meteorological lyrics occasionally also mention specific days of the week, particularly Sunday, e.g. the American-written 'Sunday Morning' (Carmichael et al.): Sunday morning rain is falling, and 'Raining On Sunday' (Brown and Foster): When it's raining on Sunday. Whilst this may represent feelings associated with a traditionally quieter or less interesting day of the week, the references to weekend rainfall may not be entirely fanciful, as weekly cycles of air pollutants have been claimed to be linked to more precipitation in the northwest Atlantic region of the USA at weekends (Cerveny and Balling, 1998). Weekly cycles have also been identified in German weather patterns due to interactions between aerosols and atmospheric dynamics (Bäumer and Vogel, 2007). No unambiguous conclusions can be drawn linking specific or cyclonic weather events to meteorological references in pop songs.

#### Case studies

Our study found over 900 different songwriters and singers portraying weather in 419 songs. Concentrating on lyricists, Lennon and McCartney have the most songs in our primary database (e.g. 'I'll Follow The Sun', 'Rain', and 'Good Day Sunshine'), whereas overall (including songs not found in KaraFun, as listed in Table S1), the most weather-related songs are by Bob Dylan (e.g. 'Blowin' In The Wind', 'Just Like A Woman'). We note that Lennon and McCartney would of course stand out in the database, not only because they were prolific songwriters but also because many of their songs are ideal for inclusion in a karaoke songlist. Other musicians have many weather songs on one album, such as XTC's 'Skylarking'.

## **Bob Dylan**

Bob Dylan's songs are well known for their mentions of weather phenomena (Robock, 2005). Out of 542 songs sung, and mainly written, by him, 163 were found to contain weather references (see Table S1), in particular to wind and sun. Six of his weather-related songs are in Rolling Stone (2011) greatest songs of all time list – the most out of any artist. As with other artists, Dylan's songs often clustered different weather types. This paper has not attempted a detailed study of Dylan since these already exist (Robock, 2005; Epstein, 2011).

Although Dylan produced his 33rd album under the meteorological pseudonym Jack Frost (Epstein, 2011), there is little direct evidence of him being specifically influenced by the weather. Instead, atmospheric phenomena, as experienced by everyone, are simply used as a powerful

allegorical tool. However, one instance of Dylan being directly affected by a meteorological event is that he resurrected and edited the 1920s blues song 'When the Levee Breaks' in 2005 after the flooding in New Orleans. Interestingly, Dylan also presented a weather-themed radio programme (Theme Time Radio Hour) on 3 May 2006 (Epstein, 2011), on which meteorologically influenced songs were played. Although the programme had a different theme each time, the choice of weather over other possible themes is again circumstantial evidence for the weather acting as a rich creative inspiration. As Dylan himself said on the show: Curious about what the weather looks like? Just look out your window and take a walk outside (Epstein, 2011). It is possible that Dylan's upbringing in the severe continental climate experienced by the state of Minnesota could have instilled a deep appreciation for the weather within him.

## John Lennon and Paul McCartney

'Rain' was provoked by a trip to Melbourne, Australia, about which Lennon stated: I've never seen rain as hard as that, except in Tahiti (McCartney et al., 2000). Lennon later explained that the song was about people moaning about the weather all of the time, although some analyses conclude that the lyric also reflected Lennon's state of mind at the time (Turner, 1999). The lyric is strongly metaphorical, suggesting that people hiding from the rain might as well be dead, whilst the sun is used to imply a more positive outlook. Part of the song involves the (then new) technique of playing a taped guitar sound backwards, to represent rain (McCartnev et al., 2000).

Similarly, in 'Good Day Sunshine', written by McCartney whilst in a good mood during a particularly sunny day (Turner, 1999), the love story told is heightened by the weather. George Harrison wrote 'Here Comes The Sun' after he left a business meeting early and disgruntled in April 1969. Rowley (2013) documents that April 1969 had 189h of sunshine (recorded by the nearby Greenwich meteorological station), a record that was not surpassed until 1984. The day the song was written was the first sunshine of the year (Turner, 1999), which was perhaps appropriate or sign of relief that the sunshine had finally shown its warmth after colder than average conditions seen in March of that year. George Harrison stated: It was such a great release for me simply being out in the sun...The song just came to me. Furthermore, Harrison describing this song in his autobiography, states: it seems as if winter in England goes on forever, by the time spring comes you really deserve it (Harrison, 1980). This may also be reflected in the lyric of the song, where Harrison referred to the long, cold, lonely winter.

We addressed the issue of how representative is the KaraFun database of

the wider repertoire of songs as follows. For the Beatles, for example, 48 (16%) of their total output of 308 songs mention a weather type<sup>6</sup>, whereas 27 (17%) of their 157 songs in the KaraFun database mention a weather type. Under the null hypothesis that the KaraFun database is representative, the number of Beatles' weather songs in Karafun is distributed according to the binomial distribution B(N, p) with N = 157 and p = 0.16. According to this distribution, the probability of obtaining at least 27 weather songs by chance is 32%. Therefore, since there is no convincing evidence to reject the null hypothesis we conclude that, from the perspective of weather references in the Beatles' songs, the KaraFun database is representative. There is less evidence of representivity for Bob Dylan's songs, possibly because the number of his songs in the KaraFun database is relatively low.

## Songwriters and artists

Performing artists and bands have a wide variety of names, and these too include some with weather-related themes, such as Coldplay, Vanilla Ice, Wet Wet Wet, KC and the Sunshine Band, The Weather Girls and The Storm. Our database contained a total of 30 artists, lyricists, or band names relating to ten weather types. In common with the depictions in songs, sun is the most popular weather type, appearing in seven band names, followed by cold (four) and heat (three).

## **Conclusions**

Artistic inspiration is drawn from the weather, yet in music quantitative analysis has hitherto been limited. We found 759 weather-related songs and detailed analysis was undertaken of 419 by searching an online karaoke database. Of that, 45% featured weather as a primary theme, such as repeated words found in a chorus.

References to weather are often described and clustered in the lyrics, with sun and rain being the most common. Unsurprisingly, the sun portrayed positive feelings and is more likely to be in a major key, whereas rain could frame either good or bad emotions, so has a higher likelihood than sun of being in a minor or mixed key. The effect of the musical key was stronger in popular songs than in classical orchestral music (Aplin and Williams, 2011). There is some evidence linking weather depicted in pop songs to contemporaneous weather conditions, such as poor weather in the USA being more common in the stormy 1950s and 1960s than the calmer 1970s and 1980s. No significant relationship is found between musical genre and weather type. Only a few songwriters repeatedly target the weather as a specific theme for their songs, the most frequent

<sup>6</sup> As searched for on http:// www.beatlesagain.com



artists being Bob Dylan and John Lennon and Paul McCartney. Over 30 artists, lyricists, or bands had names relating to the weather.

Taken together, these findings suggest that there is a universal and strong effect of weather and climate in popular musical culture. Further research could include a deeper analysis of weather-related songs by genre, by particular songwriters and by learning more about what inspires songwriters to write weather-related music. It might also be possible to expand the study to consider songs written in other languages. Further analysis is also required of an additional 340 songs (nearly half by Bob Dylan) which were not in the karaoke database used, but which are noted in the supporting information (Table S1). We welcome suggestions for weather-related songs not already featured in our lists.

## **Acknowledgements**

We thank Alice Bows-Larkin, Shaun Brown, Alistair Ford and Carly McLachlan from the Tyndall Centre for Climate Change Research for their contributions to our database, which was inspired by an event at Cardiff University organised by the Centre.

## References

**Aplin KL, Williams PD.** 2011. Meteorological phenomena in Western classical orchestral music. *Weather* **66**(11):

**Aplin KL, Williams PD.** 2012. Whether weather affects music. *EOS Trans. Am. Geophys. Union* **93**(36): 347. doi:10.1029/2012EO360007.

300-306. doi:10.1002/wea.765.

**Bäumer D, Vogel B.** 2007. An unexpected pattern of distinct weekly periodicities in climatological variables in Germany. *Geophys. Res. Lett.* **34**: L03819. doi:10.1029/2006GL028559.

**Cavanagh D, Maconie S.** 1995. How did they do that?, *Select*, July. pp 40–49.

**Cerveny RS, Balling JC Jr.** 1998 Weekly cycles of air pollutants, precipitation and tropical cyclones in the coastal NW Atlantic region. *Nature* **394**: 561–563.

Changnon SA, Changnon JM. 1992. Temporal fluctuations in weather disasters: 1950–1989. *Clim. Change* 22: 191–208.

**Epstein DM**. 2011. *The Ballad of Bob Dylan: A Portrait*. Harper: London.

**Gedzelman DS.** 1980. *Science and Wonders of the Atmosphere*. John Wiley and Sons: New York, NY.

**Harrison G.** 1980. *I, Me, Mine*. Genesis Publications Limited: London.

James A. 2007. Bit of a Blur. Abacus:

Kotarba JA, Merrill B, Williams JP *et al.* 2013. *Understanding Society through Popular Music*, 2nd Edition. Routledge: New York, NY.

McCartney P, Harrison G, Starr R et al. 2000. The Beatles Anthology. Cassell: London.

Meteorological Office. 1959. Monthly weather report of the Meteorological Office. Vol. 76, Issue 8, August 1959, Her Majesty's Stationery Office. http://www.metoffice.gov.uk/media/pdf/f/r/Aug1959.pdf (accessed 10 October 2014).

Meteorological Office. 1962. Monthly weather report of the Meterological Office. Vol. 79, Issue 8, August 1962, Her Majesty's Stationery Office. http://www.metoffice.gov.uk/media/pdf/1/b/Aug1962.pdf (accessed 10 October 2014).

Meteorological Office. 1971. The Meteorological Office monthly weather report. Vol. 88, Issue 8, August 1971, Her Majesty's Stationery Office. http:// www.metoffice.gov.uk/media/pdf/m/q/ Aug1971.pdf (accessed 10 October 2014).

**Robock A.** 2005. "Tonight as I stand inside the rain": Bob Dylan and weather imagery. *Bull. Am. Meteorol. Soc.* **86**(4): 483–487. doi:10.1175/BAMS-86-4-483. **Rolling Stone.** 2011. 500 greatest songs of all time. http://www.rollingstone.com/music/lists/the-500-greatest-songs-of-all-time-20110407 (accessed 9 May 2014).

**Rowley D.** 2013. *All Together Now, the ABC of the Beatles' songs and albums*. Troubador Publishing Ltd: Leicester, UK.

**Schellenberg EG, von Scheve C.** 2012. Emotional cues in American popular music: five decades of the top 40. *Psychol. Aesthet. Creat. Arts* **6**(3): 196–203.

**Schmid R.** 1989. Rockin'Thunder. *Weatherwise* **42**(4): 192–196.

Smiley SL, Post C. 2014. Using popular music to teach the geography of the United States and Canada. *J. Geogr.* **113**(6): 238–246. doi:10.1080/00221341.2013.87 7061.

**Songfacts.** 2014. Songs with weather conditions in the title. http://www.songfacts.com/category-songs\_with\_weather\_conditions\_in\_the\_title.php (accessed 9 May 2014).

**Turner S.** 1999. A Hard Day's Write. Index Books Ltd.: Dubai, United Arab Emirates.

**Wagner AJ.** 1972. Music to watch weather by. *Weatherwise* 25(4): 168–173.

## **Supporting information**

The following material is available as part of the online article.

Table S1. Database of weather-related popular music songs for paper submitted to Weather: Brown et al. Is there a Rhythm Of The Rain? An analysis of weather in popular music. Based on karafun.com, songfacts.com, bobdylan.com, www.beatlesagain.com and other sources.

Correspondence to: Sally Brown sb20@soton.ac.uk
© 2015 Royal Meteorological Society doi:10.1002/wea.2464

